## Registering for CITI Human Subjects Research Training Adding a Course to Your CITI account

Select an option to view the instructions:

Show me the Quicksheet Instructions

Show me the Full
Instructions

CLICK HERE

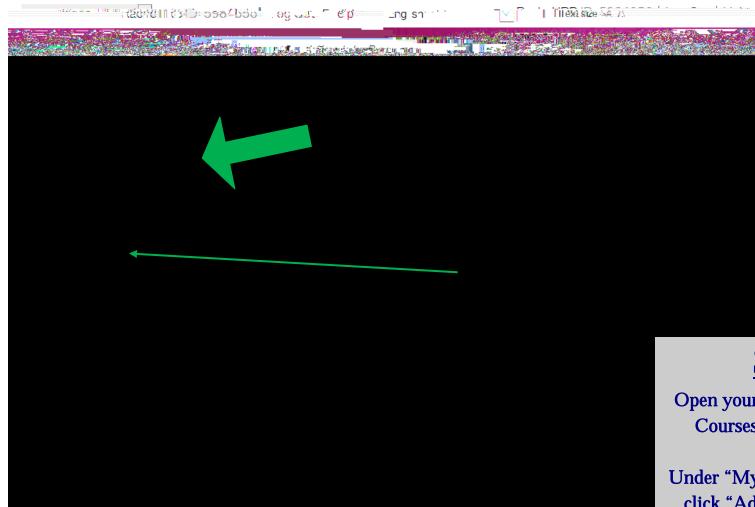
### Registering for CITI Human Subjects Research Training Add a Course Quicksheet

- 1 Log into your account at http://www.citiprogram.org.
- 2 Under the "Saint Louis University Courses" menu, select "Add a Course".

3

# Registering for CITI Human Subjects Research Training Adding a Course to Your CITI account






#### STEP 2:

Open your "Saint Louis University Courses" Main Menu option.\*

Under "My Learner Tools for SLU", click "Add a Course" to view the course options.

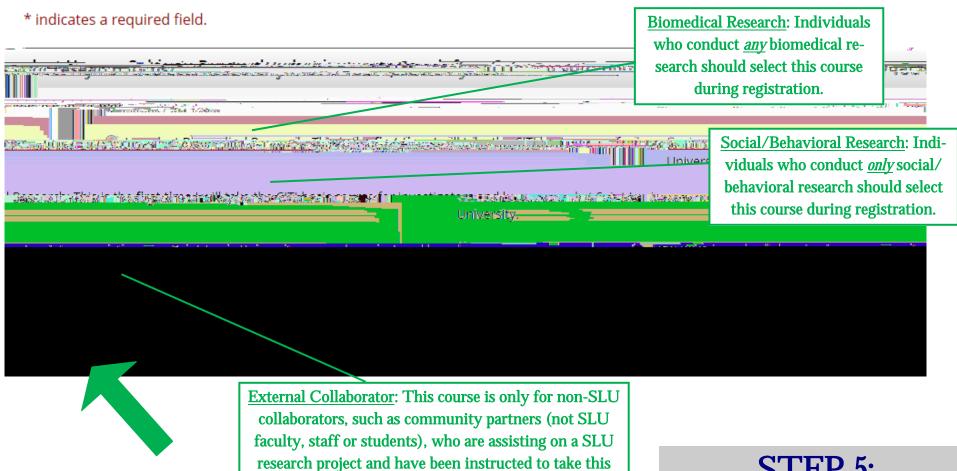
\* You must have a CITI account that is affiliated with SLU to see this menu. If you don't, see the instructions for connecting (affiliating) your CITI account, HERE.



\* indicates a required field.



completed training will qualify, contact the



course. Those who routinely partner on SLU research should select either the Biomedical or Social/Behavioral

Research basic courses instead of this course.

#### STEP 5:

Select the course the relates to you/ your research.

When finished, click "Next".

NOTE: In order to pass the course, you must satisfactorily complete all quizzes (80% passing grade).

NOTE: You must add the IRB required refresher training (i.e., follow steps 1—5). However, other refresher courses

#### STEP 6:

Your course(s) will be added to your Saint Louis University Courses Menu. Click the course link to start (you do not have to complete a course in one sitting).

If you have any additional question, please contact the IRB at (314) 977-7744 or irb@slu.edu.